

LIGNI WORKSTATION

Stylish sustainability

Ligni features immensely strong, elegantly radiused ply legs, faced in Oak or Walnut veneer, that bring out the distinctive character of this environmentally-friendly material and add warm timber accents to your home interior.

SLATE MFC SL Stylish ply edge matches Three push-to-open drawers on heavy duty 100% extension ball bearing slides. Lockable top drawer. the leg core. Deep filing drawer (foolscap/A4). Elegantly shaped and angled legs Fully assembled faced in veneer 3-drawer pedestal or matching fits to left or right. laminate. Adjustable feet for levelling.

SPECIFICATIONS


- 1200 or 1400mm wide x 650mm deep.
- 10 contemporary finishes, including deeply grained Halifax Oak in a choice of three hues, and luxurious handselected Oak and Walnut veneers.
- Quick & easy self-assembly.
- · Legs faced in Light Oak veneer with

Light Oak, Natural Oak, Black, Slate and Dust Grey finishes; Natural Walnut veneer with Natural Walnut; and matching laminate with Halifax Oak finishes.

• Compatible with pen drawer and wide tray drawer (see p.7, 8, 9).

Larger desk sizes and matching storage available. Ask for details or see online.







LIGNI WORK TABLE

Simple understated style

The elegant Ligni work table is offered in a choice of contemporary finishes to complement any home interior.



SPECIFICATIONS

- 800, 1000, 1200, 1400mm wide x 650mm deep.
- 10 contemporary finishes, including deeply grained Halifax Oak in a choice of three hues, and luxurious handselected Oak and Walnut veneers.
- Quick & easy self-assembly.
- Legs faced in Light Oak veneer with Light Oak, Natural Oak, Black, Slate and Dust Grey finishes; Natural Walnut veneer with Natural Walnut; and matching laminate with Halifax Oak finishes.
- Not compatible with pen drawer or wide tray drawer.

Larger desk sizes and matching storage available. Ask for details or see online.





AMBUS WORKSTATION

Comfort, quality & style

Ambus is the furniture of choice for people who demand high quality and timeless good looks. Simple clean lines that never date.

WHITE HALIFAX OAK 3DMFC HW



Three drawers on heavy duty 100% extension ball bearing slides. Lockable top drawer. Deep filing drawer (foolscap/A4). Slim, elegant aluminium handles finished in matt chrome.



Fully assembled pedestal may be specified to left or right.

SPECIFICATIONS

- 1200 or 1400mm wide x 650mm deep.
- 7 finish options, including deeply grained Halifax Oak in a choice of three hues.
- Quick & easy self-assembly.
- May be specified with drawers to left
- Compatible with pen drawer and wide tray drawer (see p.7, 8, 9).

Larger desk sizes and matching storage available. Ask for details or see online.























AMBUS EXECUTIVE DESK

Engineered with elegance

A contemporary executive desk of the highest quality, combining modern styling with traditional craftsmanship. Optional personal storage.

WHITE FRAME WH


Optional slim pen drawer – to keep small items conveniently to hand.



SPECIFICATIONS

- 18mm desk top 800, 1000, 1200 and 1400mm wide x 650mm deep.
- 11 finish options, including luxurious hand-selected Oak and Walnut veneers, and deeply grained Halifax Oak in a choice of three hues.
- Metal frame in Black or White.
- Optional freestanding 3-drawer pedestal available in any listed finish.
- Optional slimline pen drawer or wide tray drawer (White only).
- Quick & easy self-assembly.

Larger desk sizes and matching storage available. Ask for details or see online.



AMBUS EXECUTIVE DESK



Optional slimline pen drawer (shown above) or wide tray drawer (see p7): White only.



WHITE HALIFAX OAK 3DMFC HW

LIGHT OAK VENEER LO



FRAME OPTIONS



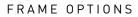
NATURAL WALNUT VENEER **NW**



LIGHT OAK VENEER LO



Available in all finishes
All drawers locking, with deep filing drawer (foolscap/A4).







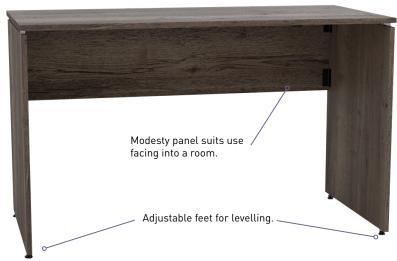
AMBUS FOLDING DESK

Fold away

A practical desk that folds flat for convenient storage. The side panels and top fold inwards in just three easy steps, without tools.









SPECIFICATIONS

- 1200mm wide x 600mm deep.
- 7 contemporary finishes.
- Folds quickly & easily for storage.
- Not compatible with pen drawer or wide tray drawer.





HIRISE² ELECTRICALLY HEIGHT ADJUSTABLE

Stand up for a healthier lifestyle

Alternate between sitting and standing at the touch of a button, with HiRise²: an electrically height-adjustable, sit-stand desk.

Sensitive collision sensor, with autoreverse safety feature to stop and reverse movement on encountering an obstacle.

LIGHT OAK VENEER **LO**

BLACK FRAME **BK**


2 cable ports.



SPECIFICATIONS

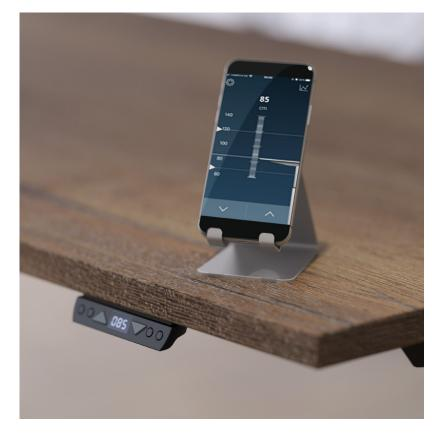
- 1200, 1400, 1600 and 1800mm wide x 800mm deep.
- 10 finish options, including luxurious hand-selected Oak and Walnut veneers, and deeply grained Halifax Oak in a choice of three hues.
- Cable ports: Black with Black frame, White with White frame.
- Frame available in Black or White.
- Optional freestanding 3-drawer steel pedestal in Black or White.
- Optional pen drawer or wide tray drawer (see p.7, 8, 9).
- Quick & easy self-assembly.

Matching storage available. Ask for details or see online



LIGHT OAK VENEER LO

HIRISE² ELECTRICALLY HEIGHT ADJUSTABLE



Bluetooth app allows control from your phone.

CONTROL OPTIONS

Control pad with digital height display and four memory settings — or use the Bluetooth app (iOS /Android) to control your desk from your phone. The app also features calorie tracking, information messages and configurable sit/stand reminders.









NATURAL WALNUT VENEER NW







BLACK **BK**



All drawers locking, with deep filing drawer (foolscap/A4).



WHITE WH

All drawers locking, with deep filing drawer (foolscap/A4).





Long life: tested to EN527 with double durability (10,000 cycles)

FRAME OPTIONS



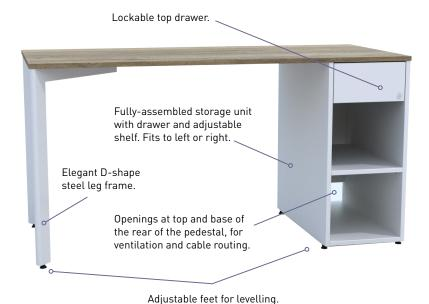


X-RANGE WORKSTATION

Exceptional value

Attractive, practical small desks with integral storage that can be configured either as open shelves, or used to house a PC tower unit.

NATURAL HALIFAX OAK 3DMFC HN
WHITE FRAME WH




SPECIFICATIONS

- 1200, 1400, 1600 and 1800mm wide x 650mm deep.
- 8 contemporary top finishes.
- · Pedestal and legs in Black or White.
- Can be assembled left or right handed.
- Not compatible with pen drawer or wide tray drawer.
- Quick & easy self-assembly.

Larger desk sizes and matching storage available. Ask for details or see online.







LAPTOP SIDE TABLE

Multi-functional side table

Ideal for agile working or where space is at a premium, this laptop table doubles as a handy side table. With a compact 500 x 400mm footprint and a slimline steel base, it provides a practical, compact workspace.

TOBACCO HALIFAX OAK 3DMFC HT



SLATE BASE SL



Wide choice of top finish.



SPECIFICATIONS

- 660mm high, 500 x 400mm footprint.
- · Cushion shape top.
- 8 contemporary top finishes.
- Metal column/base available in Black. White or Slate.
- Supplied fully assembled.

BLACK MFC **BK** MAPLE MFC GM NATURAL HALIFAX OAK 3DMFC HN













BASE OPTIONS

XR3H

- Classic swivel chair
- Adjustable backrest height and angle.
- Black base

OPTIONS:

- Arms (height adjustable)
- Polished aluminium base
- Sliding seat/seat depth adjustment
- Inflatable lumbar support

XR4

- Mesh back swivel chair
- Manually adjustable backrest height and angle.
- Black base

OPTIONS:

- Polished aluminium base
- Sliding seat/seat depth adjustment
- Inflatable lumbar support

XRE1

- Swivel armchair
- Synchronous tilt
- Black base

OPTIONS:

- Polished aluminium base
- Sliding seat/seat depth adjustment
- Inflatable lumbar support

G2MA

- Swivel armchair
- Synchronous tilt
- Black base

OPTIONS:

- Polished aluminium base
- Sliding seat with flexible seat front
- Inflatable lumbar support

J1

- Swivel armchair
- Synchronous tilt
- Sliding seat/seat depth adjustment
- Black base
- Black or White mesh back

OPTIONS:

- Polished aluminium base
- Sliding seat with flexible seat front

Comfortable, practical and attractive working chairs

WORK@HOME

SEATING

XR3

XR3H/SHA

XR4

XR4/SHA









XRE1

G2MA

J1HA (Black)

J1HA (White)









SEATING

Comfortable, practical and attractive working chairs

J2

- Swivel armchair
- Synchronous tilt
- Sliding seat/seat depth adjustment
- Black base
- Black or White perforated flexible plastic back

OPTIONS:

- Polished aluminium base
- Sliding seat with flexible seat front

HBB1MA/HA

- Swivel armchair
- Synchronous tilt
- Sliding seat/seat depth adjustment
- Polished aluminium base
- Arms with soft touch inserts

OPTIONS:

- Headrest (HBB1HA only)
- Height adjustable arms
- Ele-style upholstered arms

HBB3MA

- Sled frame in polished chrome
- Arms with soft touch inserts

EL1MA/HA

- Swivel armchair
- Synchronous tilt
- Sliding seat/seat depth adjustment
- Polished aluminium base
- Upholstered arms

EL3MA

- Sled frame in polished chrome
- Upholstered arms

















EL1MA

EL1HA

EL3MA







Side chairs for all settings

SEATING

NC3A

G6

- Cantilever chair
- Zinc frame

OPTIONS:

• Frame in Black, White, Slate or Polished Chrome

G6A

- Cantilever armchair
- Zinc frame

OPTIONS:

• Frame in Black, White, Slate or Polished Chrome

NC3

- Side chair
- Radiused ply frame faced in Light Oak veneer

OPTIONS:

Frame faced in

- Natural Walnut Veneer
- Tobacco, Natural or White Haliax Oak laminate

NC3A

- Armchair
- Radiused ply frame faced in Light Oak veneer
- Armrests in polished aluminium with upholstered capping

OPTIONS:

Frame faced in

- Natural Walnut Veneer
- Tobacco, Natural or White Haliax Oak laminate

XRB2

- Polypropylene shell in Black, White or Grey, with perforated backrest
- Frame in polished chrome
- Stackable seven high









XRB2

G6

XRB2

G6A



NC3







WORKING CHAIRS

Upholstery options

Examples of upholstery for seating from our extensive range. For further details, see online.

100% polyester: Agua Lavoro Faux Leather/Vinyl: Agua Stol 100% Wool: Camira Blazer Leather: Crest Shelly ANTIMICROBIAL Grey **Steel** Grey **Steel** Black Grey Black Charcoal Black Black Black **Bromsgrove** Surrey Black **Oatmeal** Blue Brown Blue Oatmeal Medium Blue Grey Sand Midnight Brown Blue St Andrews Newcastle Steel Red Red Tan Mauve Green Green Green Scarlet Castagna Plum Handcross Lime Lime Ulster Composition: Treated Polyester Composition: 2% Vinyl Acrylic, 71% PVC, Composition: 9% Cotton, 18% Polyester Composition: 100% Virgin Wool. Leather Resistant to microbial and fungal growth Non-metallic dyestuffs (embossed, including Salmonella, E Coli and MRSA corrected grain) FIND MORE ONLINE

Stylish and practical furniture for home working,

made to the same standards of quality and durability as our commercial ranges — but in smaller sizes better suited to most homes.

i

Self-asssembly requires a Pozidriv screwdriver, plus on Ambus a flat blade screwdriver, and hammer (to knock in the included timber dowels). Pliers can be helpful in fully tightening leg wing nuts on Ligni.

work@home-002-2020DGT

