

# NOLUMBRIAND DESKS

JAN 2020



## INMOTION

In the UK, the typical office worker still spends the majority of their working day sitting down at a desk.



Above: Back to back InMotion desks in maple with silver frames and screens.

We all know that to make a difference to our general health and wellbeing we need to keep moving. Even something as simple as periodically changing our posture at work can have a positive impact on our physical and mental wellbeing.

InMotion gives you the power to choose the optimum working position for you.

### **ERGONOMIC MOVEMENT**

- Electric or manual.
- Single or back to back.
- Choice of four widths.
- Silver or white frame.
- Six work top finishes.
- Four setting control panel available.
- Screens available.



# 5 BENEFITS OF INMOTION DESKS





# INMOTION

Stylish, ergonomic and with consistent design details across the whole range, InMotion will transform your workplace, and your workforce.

Whether the simple push button controller, or using the front crank handle, all of our InMotion desks move effortlessly between their lowest and highest settings.

### FEATURES & DETAILS

### **SPECIFICATION**

- Worktops 25mm E1 melamine faced high density particle board.
- · Weight load capacity (per desk) 80kg.
- · Cable trays available.
- · Single and back to back.

### **CABLE PORTS**

All desks are fitted with cables ports to match the leg.
 White cable ports with white legs, grey cable ports with silver legs



### **ELECTRIC**

631 to 1281mm movement range

### 35mm per second motor lifting speed

### **Safety**

The desk will retract if it comes into contact with a solid object.

InMotion electric desks conform to BSI regulation BS-EN 527-1 2011.





Uprights, motor and controller

All other components



### **MANUAL**

**686 to 1186mm** movement range





Front mounted crank handle retracts under work surface when not in use.





Uprights & mechanism

All other components



### FEATURES & DETAILS

### METAL & WOOD FINISHES

QS: Quick Ship | GROUP A: Subject to a longer lead time.

### **QUICK SHIP**

### **Not Available**


### **GROUP A**



Wood finishes are heat, stain and scratch resistant when used for their intended purposes.

Please add the metal and wood suffix to your code when ordering eg: IMRE12D1EWBE

**Below:** Back to back and single InMotion desks in white with white frames, shown with Moulton chairs. Infinity cupboards in white are also featured. Azur 2 seater sofas and reception unit in white. Duty desks are shown on the upper level in white.



### **INMOTION**

### **ELECTRIC INMOTION**

AvailableNot Available

### SINGLE DESK



W x D x H (mm)	Code	QS	Grp A
1200 x 795 x 631 to 1281	IMRE12D1E	0	•
1400 x 795 x 631 to 1281	IMRE14D1E	0	•
1600 x 795 x 631 to 1281	IMRE16D1E	0	•
1800 x 795 x 631 to 1281	IMRE18D1E	0	•

### **BACK TO BACK DESK**



W x D x H (mm)	Code	QS	Grp A
1200 x 1680 x 631 to 1281	IMRE12B2E	0	•
1400 x 1680 x 631 to 1281	IMRE14B2E	0	•
1600 x 1680 x 631 to 1281	IMRE16B2E	0	•
1800 x 1680 x 631 to 1281	IMRE18B2E	0	•

### **CONTROL PANEL**



Code		QS	Grp A	
SIMCP	Four setting memory control panel	0	•	

### MANUAL IN**MOTION**

AvailableNot Available

### SINGLE DESK



W x D x H (mm)	Code	QS	Grp A
1200 x 795 x 686 to 1186	IMRE12D1M	0	•
1400 x 795 x 686 to 1186	IMRE14D1M	0	•
1600 x 795 x 686 to 1186	IMRE16D1M	0	•
1800 x 795 x 686 to 1186	IMRE18D1M	0	•


### BACK TO BACK DESK



W x D x H (mm)	Code	QS Grp A
1200 x 1680 x 686 to 1186	IMRE12B2M	o •
1400 x 1680 x 686 to 1186	IMRE14B2M	0 •
1600 x 1680 x 686 to 1186	IMRE16B2M	0 •
1800 x 1680 x 686 to 1186	IMRE18B2M	0 •

QS: Quick Ship | GROUP A: Subject to a longer lead time.

### **SCREENS**



- Available
- Not Available

W x H (mm)	QS	Grp A	Std colours	RRP	Group 1 fabric	RRP	Group 2 fabric
1200 x 555	0	•	SCIM12W	£174.00	SCIM12WG1	£184.00	SCIM12WG2
1400 x 555	0	•	SCIM14W	£194.00	SCIM14WG1	£204.00	SCIM14WG2
1600 x 555	0	•	SCIM16W	£215.00	SCIM16WG1	£225.00	SCIM16WG2
1800 x 555	0	•	SCIM18W	£234.00	SCIM18WG1	£246.00	SCIM18WG2

Table above shows code for screens with white brackets. For silver brackets, replace the 'W' in the code with an 'S'.

- Screens are mounted with either white or silver brackets to match the desk frame finish.
- Screens are available in a range of fabric colours:
   Group 1 fabrics: Camira Cara or Carlow range.
   Group 2 fabrics: Camira Lucia range.



For colour fabric swatches refer to page **206**.

### **CABLE TRAYS**



Cable trays are available in silver or white to match the frame finish.

Please add the colour suffix to your code when ordering. **S** Silver or **W** White.

Desk Width	Cable Trays	Code	QS	Grp A
1200mm	1 x 400mm and 1 x 600mm	IMCTRAY12	0	•
1400mm	2 x 600mm	IMCTRAY14	0	•
1600mm	2 x 400mm and 1 x 600mm	IMCTRAY16	0	•
1800mm	1 x 400mm and 2 x 600mm	IMCTRAY18	0	•

Cable trays are supplied in 400mm and 600mm parts depending on the length of your desk.

QS: Quick Ship | GROUP A: Subject to a longer lead time.

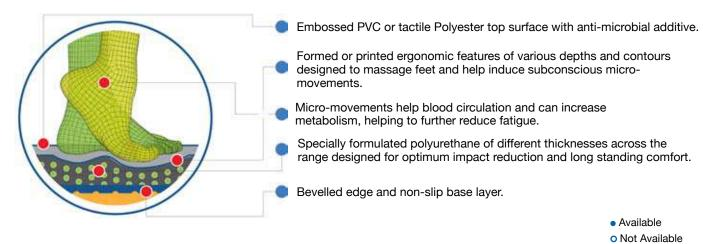
### ANTI-FATIGUE SYSTEM MATS

Get the most out of our InMotion sit-stand desks with an ergonomic surface mat.

Designed to encourage regular foot movement and changes in standing position, to stimulate blood flow and increase metabolism.

The supportive standing surface reduces the strain on feet, legs, knees and back joints.

- Contains anti-microbial ingredients to protect from microbial deterioration and is effective for the life of the product.
- Anti-slip base with 'easy-slide' for repositioning.
- Environmentally friendly.Non-toxic and phthalate free.
- 10 year Guarantee



AFS MATS 2000



W x D (cm)	Colour	Code	QS	Grp A
50 x 80 cm	Midnight Black	ACAF20	0	•

- High gauge 18mm polyurethane construction. Deep cushioned mat.
- Features an ergonomically designed print that encourages regular movement.
- Anti-microbial. Anti-slip base.

Features an ergonomically designed print that acts as a visual cue to encourage regular movement.







### AFS MATS 3000



W x D (cm)	Colour	Code	QS	Grp A
50 x 100 cm	Midnight Black	ACAF30	0	•

 Premium gauge extra depth 20mm polyurethane construction designed not to lose body support over time.
 Extended width for larger areas.
 Polyester cover for added comfort, ideal for users who like to work without footwear.
 Contoured, curl-proof edging ensures stability.
 Anti-microbial.
 Anti-slip base.

Designed for comfort featuring a soft polyester cover.





Contoured, curl-proof edging

QS: Quick Ship | GROUP A: Subject to a longer lead time.



Working in partnership with



106 Chapel Lane | High Wycombe | Bucks | HP12 4BY
T: 01494 441247 | E: sales@boyce.co.uk

boyce.co.uk

March 2021 V.1

E&OE December 2020

Images featured within this brochure are for illustrative purposes and appearances may vary from those shown. Due to our ongoing initiatives, Lee & Plumpton Ltd. reserve the right to change, modify or delete products at any time without notification.